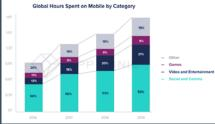


Smartphone Usage

- In US smartphones checked ~160 times per day
- 90% of time spent on Apps
- 85% of users prefer mobile devices than desktops
- 56% of internet traffic generated through mobile phones

YEAH IF YOU COULD STOP LOOKING AT YOUR PHONE


THAT'D BE GREAT



on Typucounter - Hapon referrer-a-HBUHMB1/9635ac27m22hLmhh6584pace referrer sig-AQAAAminVOwn (a011-0686 GENVIZACIO), 4801/CDZ14M3/FCOMaq2hjoo-HCZ78ML/60WCD11c27R1192/68M5-initiotig6ATNL/Tiksyuv2L6SCH. AEEE J.I.H.C.II.E.dihrinot)_66K4.9Hth Flogrin Htm (20x465-WgCB - totel-Concurren Filodownicoded N.20x1620cod N.2024) tours N.20per 120day N.20x169K304ppp.

Apps by the Numbers..

- July 2008: Apple's App Store went live
 10m downloads in 1st week
- 204 billion apps downloaded in 2019
 45% increase from 2016
- 1.83m Apple + 2m Google Apps
- 2.71 billion smartphone users
- \$189b spent on apps in 2020

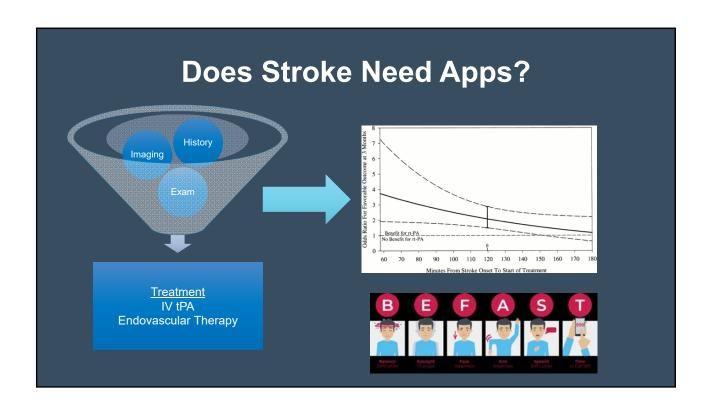


Apps Use In Healthcare

- 2/3 Large US hospitals offer Mobile Health Apps
- 90% of US physicians use a smartphone
 Electronic Health Record

 - Communication
 - Imaging
 - Scheduling





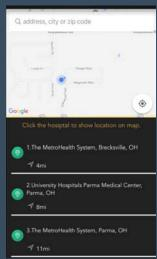
Patient Awareness

Stroke Awareness Foundation

- ¼ patients recognize stroke s/s
- Patients often don't recognize emergent nature of stroke
- Patients don't know where to go for stroke
- **Admission to designated stroke center associated with more frequent stroke therapy and lower mortality.







Pre-Hospital

Mobile Real-time Tracking of Acute Stroke Patients and Instant, Secure Inter-team Communication - the Join App

- Join Mobile Application studied between July 2016 and July 2017 to improve team communication and efficiency
 - Automated time stamps
 - geographic tracking of patients
 - Secure messaging
- Favorable impression of Join Application.
 - 95.2% of users felt app was easy to use
 - 85.7% recommended continued use
 - Reduced number of handoffs

Time Tracker Patient Info

Tomatic

Temes Tracker Patient Info

Tomatic

Temes Tracker Patient Info

Tomatic

Temes Tracker Patient Info

Tomatic

Transfer



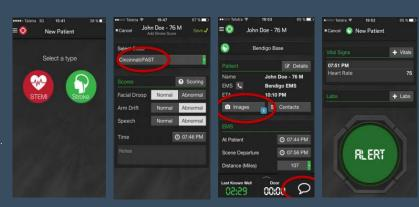
Munich SA, Tan LA, Nogueira DM, et al. Mobile Real-time Tracking of Acute Stroke Patients and Instant, Secure Inter-team Communication - the Join App. Neurointervention. 2017;12(2):69-76 doi:10.5469/neuroint.2017.12.2.69

Pre-Hospital



- Prehospital HIPPA-compliant EMS communication tool
- Facilitates communication between EMS and stroke team (ED/Neurology)
- Reduce redundant communication using different tools (phone, fax, pager, in person)
- Live video calling, secure messaging, data/benchmarking, image capture, and more.
- App use resulted:
 - - Pre: 46min Post: 23 min

 - Pre: 111 min (n=5) Post: 78 min (n=9)



Pre-Hospital



- Secure, HIPPA-compliant mobile and web dashboard that communicates real-time info from EMS to hospital
- Reduces radio calls by 95%
- Track EMS via GPS for more accurate ETA



Hospital

Validation of a Smartphone Application in the Evaluation and Treatment of Acute Stroke in a Comprehensive Stroke Center

- JOIN App evaluated to expedite decision making in acute stroke
- 720 code strokes from 12/2014 to 12/2015 evaluated by residents then JOIN teleconsult by stroke neurologist
- Stroke neurologist viewed images on mobile dicom viewer
- Reduced DTN (90min pre, 63min post p= 0.03)
- 100% agreement between PACS image and mobile app dicom image interpretation

Chat Groups

Real-Time Case
Sharing

DICOM Viewer

Data Monitoring

Text, Audio and Video Chats

Chat Sharing

Cha

https://doi.org/10.1161/STROKEAHA.119.026727Stroke. 2020;51:240-24

Hospital

CODE STROKE ALERT

- Multidisciplinary team designed a mobile application that links all relevant stroke team members
 - Geotagging
 - Tiered notifications
 - Clinical scores (NIHSS, mRS)
 - HIPPA-compliant secure messaging
 - Web application
- Pathway from paramedic to hospital admission
 - Paramedics complete stroke scale and input basic information
 - ED staff triage and arrange for bed, IV, serology, and transfer to CT
 - Radiographers receive code stroke and prepare scanner
 - Radiologist receives notification and prioritizes review of images
 - Stroke Team receives early notification and logs NIHSS, reviews imaging with neuroradiology, and makes treatment decision
 - Neurointerventional team notified by app if EVT candidate
 - Stroke ward notified of final treatment decisions
- Currently being studied in Australia

https://doi.org/10.3389/fneur.2019.00725

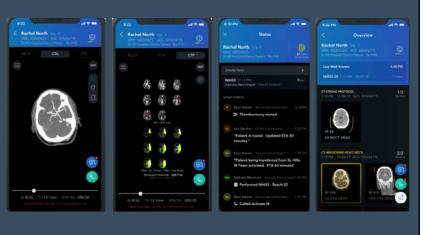
Imaging

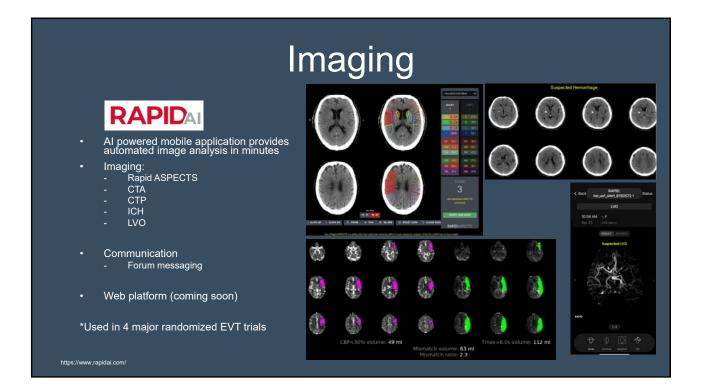


- Al powered mobile application provides automated image analysis in minutes
- Imaging CTH

 - CTA
 - CTP analysis
 - LVO detection
 - ICH detection
- Communication
 - Forum messaging
 - Involve pertinent team members
 - Call directly within APP

https://www.viz.ai/





Telestroke




- Telestroke one of the fasting growing telemedicine applications
 - Improves access to stroke specialists
 - 34% of Americans live >60min from nearest PSC
 - Increased IV thrombolysis and decreased incorrect treatment decisions
- InTouch/Teladoc provides a secure video connection

 - Desktop/laptop
- Imaging solution
 - SurePACS



n E, Shih MM, Koehler SA, Massaro LL, Zaidi SF, Jumaa MA, Reddy VK, Hammer MD, Jovin TG, Wechsler LR. Impact of telemedicine imple il Center telestroke network experience. **J Stroke Cerebrovasc Dis**. 2013; 22:527–531. doi: 10.1016/j.jstrokecerebrovasdis.2013.02.0

Telestroke



- Secure Video connection Mobile App


 - Tablet
 - Laptop/desktop
- Imaging viewing
- EHR integration
- Amwell equipment in over 2000 hospitals
- Acquired Avizia in 2018 Leader in acute care telemedicine including acute stroke





Apps in Acute Stroke Research

- · Acute stroke research also time sensitive
- Narrow windows for patient recruitment
- Mobile applications can enroll patients by facilitating:
 - Prescreening tools
 - Eligibility criteria
 - Enrollment
 - Randomization
- Used in ATACH II (Antihypertensive Treatment in Acute Cerebral Hemorrhage trial) and CLEAR-IVH (Clot Lysis Evaluating Accelerated Resolution of Intraventricular Hemorrhage



Qureshi A, Connelly B, Abbott E, Maland E, Kim J, Blake J. Mobile applications for handheld devices to screen and randomize acute stroke patients in clinical trials. J Vasc Interv Neurol. 2012;5(supp):26-29

There's An App for That

- Apps can be a useful tool in the evaluation and treatment of acute stroke
- Combine several functions into 1 easy to use app
 - Communication
 - Image viewing
 - Image analysis
 - Videoconferencing
- Reduce bottlenecks
- Reduce redundancy
- Improve treatment times and outcomes
- Limited by cost





Every life deserves world class care.